



TECHNICAL ADVISORY COMMITTEE

April 11, 2017

TITLE VI



This meeting, project, or study is being conducted without regard to race, color, national origin, age, sex, religion, disability or family status. Persons wishing to express their concerns relative to FDOT compliance with Title VI may do so by contacting:

JESSICA OTTAVIANO

FDOT District Five PIO
719 South Woodland Boulevard
DeLand, Florida 32720
Jessica.Ottaviano@dot.state.fl.us

JACQUELINE PARAMORE

State Title VI Coordinator 605 Suwannee Street, Mail Station 65 Tallahassee, Florida 32399-0450

All inquiries or complaints will be handled according to FDOT procedure and in a prompt and courteous manner.







AGENDA


- Call to Order
- Pledge of Allegiance
- Confirmation of Quorum
- Introductions
- Public Comments
- Adoption of Meeting Minutes
- Chairman's Report and Discussion Items
- Agency Update
- Committee Comments
- Adjournment







PLEDGE OF ALLEGIANCE







CONFIRMATION OF QUORUM









ACTION ITEMS



Adoption of meeting minutes from February 16, 2017











TEXTING SERVICE

NEW! TEXT ALERTS

FREE SunRail Text Alerts Program has officially launched.

- Sign Up Today -












NEW NEXT TRAIN ANNOUNCEMENTS



- Launched on Platform on April 3, 2017
- Better informs riders on train status
- Working with Ambassadors for Rider feedback







ART IS MOVING

SunRail's Roving Art Gallery

- Inaugural ride March 16
- Features 38 pieces representing Orange, Osceola, Seminole, Volusia & Polk counties
- See SunRail.com for scheduled train times







ART IS MOVING







12 year old artist, Aurora Grace Mataluni with her piece "Mari Connect" on board #SunRail train car 3005. Congratulations, Aurora and thank you for submitting your awesome artwork!

















WEEKEND SERVICE

Sunday, March 5 Ridership = 2,847





@MickeysView Yes! New stadium, season, new players & Sunrail gives me a new way to get there. Day of firsts. Go OCSC ♥ ♥!

3/5/17, 10:21 AM



Scott Drabczyk- CAA @Coach_Dra... · 2m Took the Sunrail Train downtown for the first time this afternoon to take in the new Orlando City Soccer stadium and the Lions home opener!











WEEKEND SERVICE

Saturday, March 18 Ridership = 12,842





Special thanks to Partners, Ambassadors & Bombardier









BUSINESS DEVELOPMENT

- New school field trip initiative for 2017/2018
- Orlando Health & Florida
 Hospital campaigns
- Orlando International Airport
- Work with community partners to identify additional opportunities



FREE RAIL SAFETY PRESENTATIONS AND ADVANCED TICKETING NOW AVAILABLE

POPULAR DESTINATIONS

Florida Hospital Health Village Station Orlando Science Center

- Orlando Museum of Art
- Orlando Repertory Theatre
- Orlando Shakespeare Theater

Winter Park Station

- Charles Hosmer Morse Museum of American Art
- Central Park

Church Street Station

- . Dr. Phillips Center for the Performing Arts
- Amway Center

Travel the Corridor

 Start and end at any station to see Central Florida from the train. Age-appropriate safety presentations available on-board with Tie, SunRait's safety squirrel and puppeteer.

Art Is Moving Train

 Experience a roving art gallery on-board SunRail coach #3005. See SunRail.com for details.

PLAN YOUR TRIP

- SunRail operates 36 trains Monday-Friday between 5:06am-10:18pm
- Complete Group Rider Form on reverse side to set up your trip Purchase your lickets in advance through Customer Service
- Purchase your tickets in advance through Customer Service or arrive at least 30 minutes early to purchase your tickets at the station
- Remember to Tap On each ticket when you board and Tap Off when you exit the train
- To plan your travel times, check the train schedule available at each station and on SunRail.com

FARE CHART

	STUDENTS 7-18* & SENIORS	ADULT
1-COUNTY	\$1.75	\$3,75
2-COUNTY	\$2.75	\$5.50
3-COUNTY	\$3.75	\$7.50

*Children ages 6 and under are free with paying adult (3 children per adu

To schedule your field trip with SunRail, complete the opposite page.





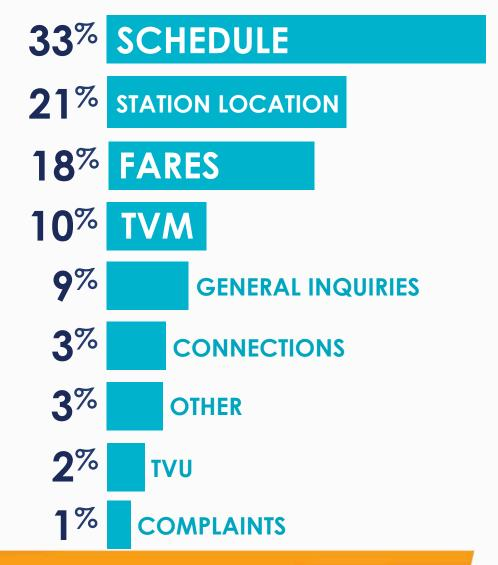






CALL CENTER













DRAFT - FOR DISCUSSION PURPOSES ONLY AGENCY UPDATE

SUNRAIL OPERATING REVENUE, O&M EXPENSES,	FY17 BUDGET	FOR THE NINE MO	
CAPITAL MAINTENANCE AND CONSULTANT COSTS	FITT BODGET	MARCH 31,	
		BUDGET	ACTUAL
Farebox revenue	\$2.320.910	\$1,740,683	\$1,447,66
CSX usage fees	\$3,122,148	\$2,341,611	\$2,349,27
Amtrak usage fees	\$955,991	\$716,993	\$664,574
FCEN usage fees	\$22,325	\$16,744	\$15,930
Right-of-way lease revenue	\$300,000	\$225,000	\$195,60
Ancillary revenue	\$206,000	\$154,500	\$53,243
Card Revenue	\$20,000	\$15,000	\$17,190
Total system revenue	\$6,947,374	\$5,210,531	\$4,743,486
FTA §5307 -	\$6,922,002	\$6,922,002	\$2,198,067
State maintenance assistance	\$6,300,000	\$6,300,000	\$6,300,000
State operating assistance	\$24,612,809	\$15,553,739	\$13,442,92
Local operating support	\$_	\$_	\$
Total operating revenue and assistance	\$44,782,185	\$33,986,272	\$26,684,47
Bombardier - Operations	\$6,749,113	\$5,061,835	\$5,086,270
Bombardier - Maintenance	\$14,164,666	\$10,623,500	\$9,827,84
Bombardier - Incentive/Disincentive	\$1,000,000	\$750,000	\$673,396
Xerox - Back-of-the-House Hosting	\$694,968	\$521,226	\$405,398
Xerox - Fare Equipment Maintenance	\$1,500,000	\$1,125,000	\$877,160
Herzog - Signal Maintenance of Way	\$2,631,862	\$1,973,897	\$1,778,750
Green's Energy - Fuel	\$1,000,000	\$750,000	\$635,563
Gallagher - Insurance	\$1,598,532	\$1,598,532	\$1,406,269
Amtrak - Heavy Vehicle Maintenance	\$1,500,000	\$1,125,000	\$616,126
Wells Fargo - Banking Services	\$6,300	\$4,725	\$3,522
Bank of America - Merchant Services (Banking)	\$60,000	\$45,000	\$39,700
MidFlorida - Armored Car Service	\$42,000	\$31,500	\$27,300
AT&T/Verizon - Wi-Fi Service	\$35,000	\$26,250	\$22,42
SunRail share of feeder bus O&M costs	\$2,499,744	\$1,874,808	\$681,973
Xerox - Fare Media Smart Card	\$140,000	\$105,000	\$
Xerox - Limited Use Smart Card	\$60,000	\$45,000	\$-
Incomm - Card Distribution & Packaging	\$100,000	\$75,000	\$-
Capital Maintenance	\$4,500,000	\$3,375,000	\$756,30
Consultant support/program management	\$6,500,000	\$4,875,000	\$3,846,471
Total O&M expenses, capital maintenance and consultant support	\$44,782,185	\$33,986,272	\$26,684,476









ON-TIME PERFORMANCE

TRAIN ON-TIME AVERAGE

98.78%

Goal = 95%

OTP Trends May 2014 – March 2017



Excludes Weekends









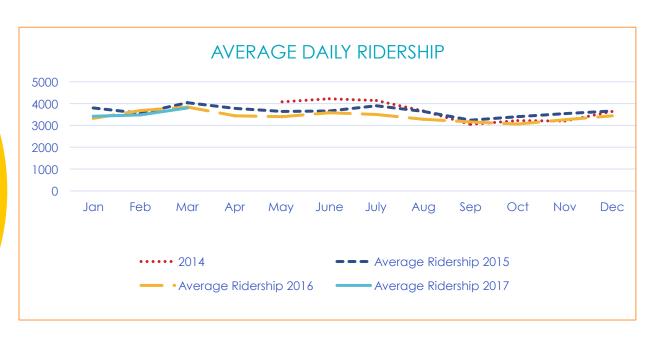
CURRENT RIDERSHIP TRENDS



JAN. 3,407

FEB. 3,475

MAR. 3,805











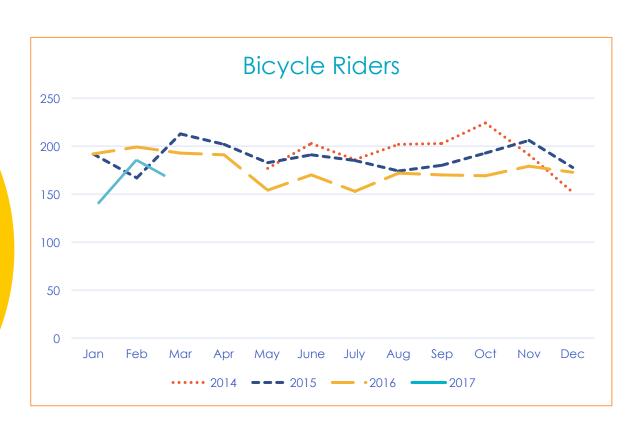
BICYCLE RIDER TRENDS



JAN. 145

FEB. 183

MAR. 175









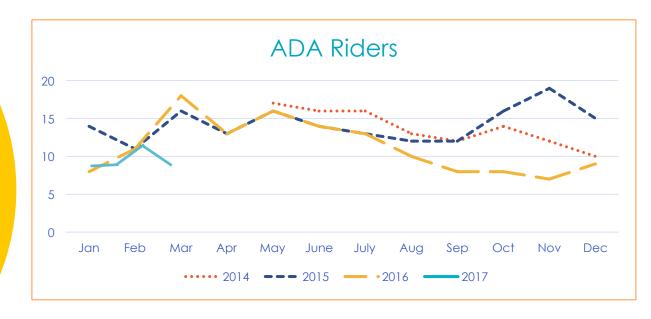




ADA RIDER TRENDS



JAN. 8 FEB. 12 MAR. 9







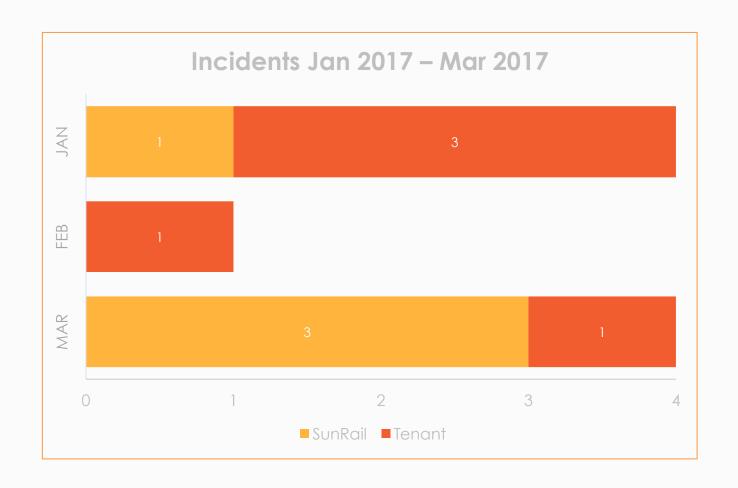




Excludes Weekends



SAFETY & SECURITY







SAFETY OUTREACH

Leading the Effort

- Multiple safety presentations Phase 1 & 2 to educate and deter incidents
- Distributed safety posters in businesses Phase 1 & 2
- Installing safety signs in garages near tracks
- Door-to-door outreach
 Phase 2 plus direct mail
- Messages through social media and SunRail.com











SAFETY OUTREACH

Outdoor Media

- Digital billboards will feature safety messaging for three months
- Attending Community Traffic Safety Team (CTST) meetings with local law enforcement to coordinate outreach and enforcement days

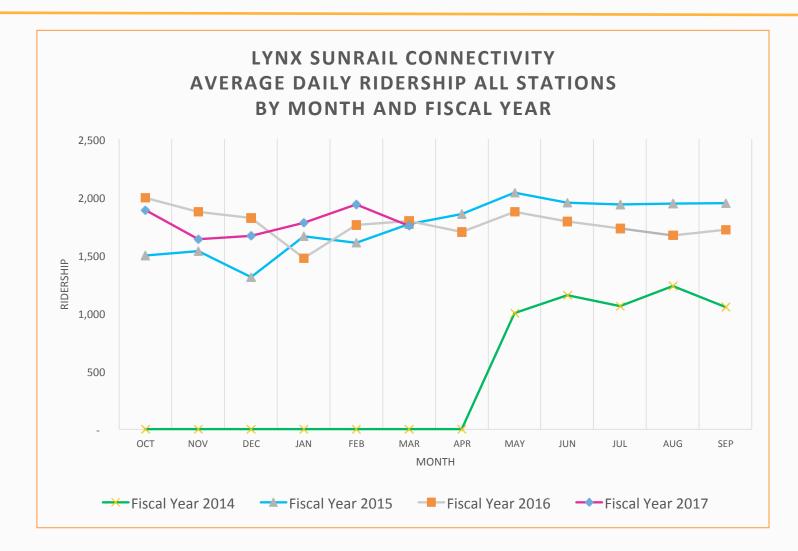








LYNX











VOTRAN SUNRAIL CONNECTIVITY - February 2017

NOTE: Beginning October 2016 driver keys count only boardings and alightings at DeBary Station. Fiscal years 2014, 2015, and 2016 data reported boardings along SunRail Routes.

Votran Ridership For Sun Rail Feeder Routes													
	Fiscal year 2014												Annual
Routes serving Debary Train Station													Daily
	Oct_13	Nov_13	Dec_13	Jan_14	Feb_14	Mar_14	Apr_14	May_14	Jun_14	Jul−14	Aug_14	Sep_14	Average
Days of operation		9 21 22 21 21										94	
Avg Daily Ridership								555	79	96	102	110	141

Votran Ridership For Sun Rail Feeder Routes													
	Fiscal year 2015												Annual
Routes serving Debary Train Station													Daily
	Oct_14	Nov_14	Dec_14	Jan_15	Feb_15	Mar_15	Apr_15	May_15	Jun_15	Jul_15	Aug_15	Sep_15	Average
Days of operation	23	19	22	20	20	22	22	20	22	22	21	21	254
Avg Daily Ridership	128	112	121	139	152	153	147	156	142	149	167	174	146

Votran Ridership For Sun Rail Feeder Routes													
	Fiscal year 2016												Annual
Routes serving Debary Train Station													Daily
	Oct_15	Nov_15	Dec_15	Jan_16	Feb_16	Mar_16	Apr_16	May_16	Jun_16	Jul_16	Aug_16	Sep_16	Average
Days of operation	22	20	22	21	21	23	21	21	22	22	22	21	258
Avg Daily Ridership	180	175	189	164	182	189	178	171	180	167	177	194	178

Votran Fixed-Route Average Daily Boardings & Alightings at DeBary Station													
	Fiscal year 2017												Annual
Activity at DeBary Station													Daily
	Oct_16	Nov_16	Dec_16	Jan−17	Feb_17	Mar_17	Apr_17	May_17	Jun_17	Jul−17	Aug_17	Sep_17	Average
Days of operation	21	21	22	22	20								106
Avg Daily Ridership	54	48	68	69	43								57



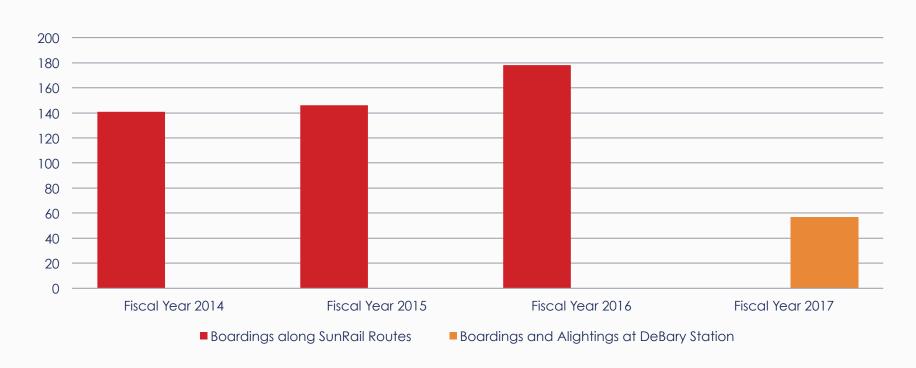






VOTRAN

Votran Average Daily Ridership on SunRail Routes









PHASE 2 SOUTH

Signal Truss near Landstreet Rd.



Signal Cable installation btw Pine Street and 4th Street



Construction of foundations and installation of conduits for grade crossing and wayside signals continues throughout the corridor.









PHASE 2 SOUTH



Ballast, turnouts, and track installation is ongoing throughout the corridor.












PHASE 2 SOUTH

Grade Crossing improvements continue along the corridor.













MEADOW WOODS STATION

Site work, drainage, and platform construction in progress.









TUPPERWARE STATION




Site work, drainage, and platform construction continues.





KISSIMMEE STATION

Site work, drainage, and









POINCIANA STATION



Site work, drainage, and platform construction is ongoing.





KISSIMMEE PARKING GARAGE



East Side View










KISSIMMEE PARKING GARAGE



South Side View









KISSIMMEE PARKING GARAGE





Elevators

Stairs and Bollards

Estimated Completion – End of April



DEBARY PARKING LOT EXPANSION



ADA paved area



Retaining wall

Estimated Completion - 2nd Quarter 2017





